

Urbanplanen, Copenhagen

Madelaine Shapland

Week 1

We spent monday being introduced to the different topics of the course - the 3 E's. We had guest lectures and got to know the other people on the course.

On tuesday we visited Urbanplanen with our groups, were introduced to the area and had a look around.



Friday, 4 February 2011



Friday, 4 February 2011

Our initial impression was very positive





We met
Partnerskabat, and
were told a little
about the area and
its inhabitants

We were given a room on site to work in



Friday, 4 February 2011

Wednesday 12th

We had groupwork and a guest lecture on Arduino back at The School of Architecture, with feedback sessions from the tutors





Thursday 13th







We took a tour of the site with architect Jens Christian Pasgaard



We met with Mikkel to find out some statistics about the site and residents

Afterwards, we went out to conduct some interviews

Week 2

Monday - we did presentations of our findings from the first week





Friday, 4 February 2011



Friday, 4 February 2011

Tuesday 18th

With more onsite research on Tuesday, we had a meeting with both Copenhagen groups giving feedback on each others ideas.



Friday 21st

We had a session on giving presentations, and presented our ideas in front of the group. We received advice on how we could improve our body language and presentation skills



Week 3


Monday and Tuesday were spent doing group work in Copenhagen and Malmo



Thursday in Malmo

At 8am, Copenhagen residents caught a coach across the bridge to Rosengård, Malmo.

We were treated to a beautiful sunrise and arrived right on time.





















We ate lunch in Malmo and got the coach back to Copenhagen



Urbanplanen









Friday, 4 February 2011

Friday feedback session



We rated our experience of the whole course and the tutors

And we filled out feedback sheets, and then discussed ideas as a whole group



Friday, 4 February 2011